
# **DRUM**Data Sheet







The DRUM luminaire family adds 4 cylindrical shapes to our product range. The respective combination gives rise to a geometric interplay of clear cylinders and cones with different angles on the inside. A transparent glass cylinder and matte internal reflector make for an appealing geometrical contrast and together become a luminaire with perfectly balanced light.

Examples of applications: With its graphic appearance, DRUM Suspension Tube fits perfectly into clean-cut architecture, the contract world, private spaces, and offices. With DRUM, the size and alignment of the inner body are always based on the height and diameter of the outer body. DRUM Suspension Tube is ideal for corridors or stairwells.

Design Jean-Marc da Costa



#### Material

Surfaces









glass S short

glass S long

glass M short

glass M long

| Housing   | Aluminum mirror polished |
|-----------|--------------------------|
| Shade     | Mouth blown glass        |
| Reflector | Polycarbonate opal       |

| Variations       | short S                                | long S  | short M                 | long M  |  |
|------------------|--|---|-------------------------|---|--|
| Dimensions in mm | 00 100 0 100 0 100 0 0 0 0 0 0 0 0 0 0 | 210 105 09 100 09 100 0 0 0 0 0 0 0 0 0 0 0 0 0 | 08 0<br>0 220<br>0 1145 | 080 ° 021 0 080 ° |  |
| Weight           | 1,7 kg                                 | 2,2 kg  | 2,4 kg                  | 3,6 kg  |  |

| LED | Light color | Color rendering Index CRI | Color consistency | Luminous flux  | Energy efficiency class |
|-----|-------------|---------------------------|-------------------|----------------|-------------------------|
|     | 2700 K      | >97                       | 2 Step            | 111 lm/W       | E                       |
|     | 3000 K      | >97                       | 2 Step            | 116lm/W        | E                       |
|     | S Dim2Warm  | >95                       | 3 Step            | up to 97 lm/W  | F                       |
|     | M Dim2Warm  | >95                       | 3 Step            | up to 101 lm/W | F                       |
|     |             |                           |                   |                |                         |

Other versions (CCT/CRI) available on request. LED light source replaceable by professionals Average life 50,000 h (specification according to manufacturer).

27 W

| Control gear | Control | Connected load | Operating voltage | Constant current / voltage | Feature             |
|--------------|---------|----------------|-------------------|----------------------------|---------------------|
|              | S TRIAC | 11 W           | 230 V AC / 50 Hz  | 300 mA/35 V                | dimmable            |
|              | S DALI  | 11 W           | 230 V AC / 50 Hz  | 300 mA/35 V                | dimmable, Touch DIM |
|              | M TRIAC | 27 W           | 230 V AC / 50 Hz  | 700 mA / 35 V              | dimmable            |

230 V AC / 50 Hz

700 mA/35 V

Control gear replaceable by professionals

The luminaire may be operated at a maximum of the constant current specified above.









M DALI

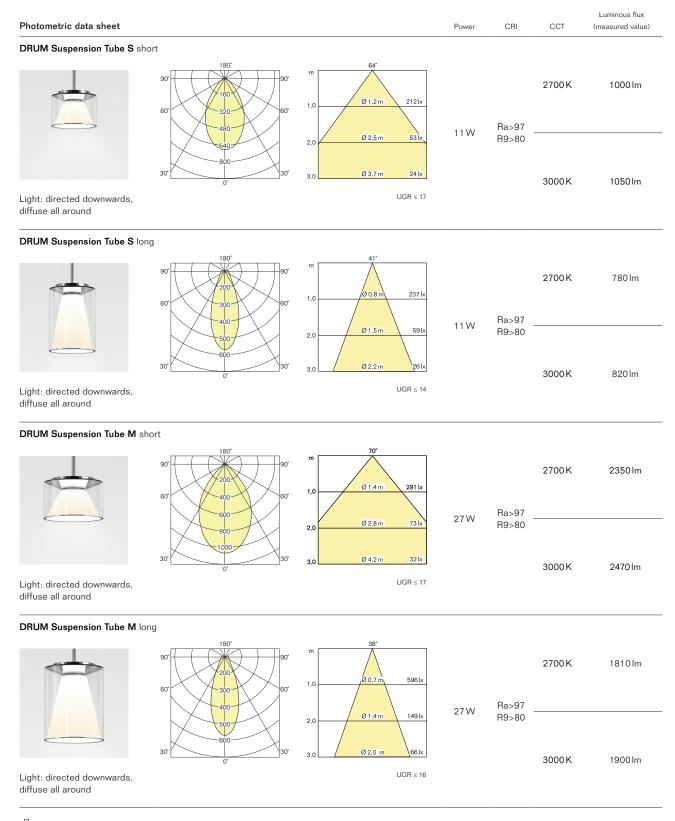


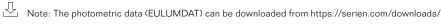




dimmable, Touch DIM

## **Suspension Tube**







## Suspension Tube

| figure | description                               | lamp | control | power | ССТ             | artno.   |
|--------|---|------|---------|-------|-----------------|----------|
|        |   |      | TRIAC   | 11 W  | 2700 K          | LE015707 |
|        |   | LED  |         |       | 3000 K          | LE015705 |
|        | T. I. |      |         |       | 1800-3000 K D2W | LE015709 |
|        | Tube lighting unit S                      |      | DALI    | 11 W  | 2700 K          | LE015740 |
|        |   |      |         |       | 3000 K          | LE015741 |
|        |   |      |         |       | 1800-3000 K D2W | LE015742 |
| 0      | glass S long with reflector               |      |         |       |                 | DU015801 |
| 0      | glass S short with reflector              |      |         |       |                 | DU015802 |

### **DRUM** Suspension Tube M

| figure |  | description                  | lamp | control | power  | CCT             | artno.   |
|--------|--|------------------------------|------|---------|--------|-----------------|----------|
|        |  |                              |      |         | 2700 K | LE015722        |          |
|        |  |                              |      | TRIAC   | 27 W   | 3000 K          | LE015723 |
|        |  | Tube lighting unit M         |      |         |        | 1800-3000 K D2W | LE015724 |
|        |  |                              | LED  | DALI    | 27W    | 2700 K          | LE015725 |
|        |  |                              |      |         |        | 3000 K          | LE015726 |
|        |  |                              |      |         |        | 1800-3000 K D2W | LE015727 |
| 0      |  | glass M long with reflector  |      |         |        |                 | DU015803 |
|        |  | glass M short with reflector |      |         |        |                 | DU015804 |

DRUM is a modular article. Please order the lighting unit and glass shade together.



#### Suspension Tube

#### Information

+C indicates products with pre-programmed CASAMBI module integrated in the luminaire. The CASAMBI functionality is basically applicable to all our products. For the different possibilities of integration (depending on the temperature) - in the luminaire, in the suspended ceiling, in the switch or the distribution box) we will be pleased to inform you. CASAMBI is a lighting control system which is operated via Bluetooth and can be integrated completely into the luminaire or behind the light switch. It is controlled via mobile devices using the free CASAMBI app, making its operation simple and intuitive. CASAMBI expands the possibilities of control with new options such as dimming, the programming of specific scenarios or groups, automations and many more. For further information, please visit www.casambi.com. CCT (Correlated Color Temperature) is the colour temperature of an LED and is specified in Kelvin (K). CCT We supply LED lights with a colour temperature of 2700 K at short notice. LED lights with a color temperature of 3000 K and higher usually have longer delivery times. CRI Colour Rendering Index Dim2Warm refers to a luminaire functionality that imitates the pleasant dimming behavior of classic incandescent lamps. When dimmed, the D2W light not only becomes darker, but also changes its colour to warm white tone. DALI 5-core mains cable required for control via DALI or 1-10 V. 1-10 V All LED luminaires operated with DALI power supply units are suitable for use in emergency lighting systems. The luminous flux (lumen) specifications are nominal values, i.e. pure module luminous flux values. Lumen The luminous flux indicates how much light radiates in all directions.  $\mathsf{TW}$ Luminaires with this characteristic have variable colour temperature control from warm to cool white light. **UGR** Unified Glare Rating ΙP Protection class LOR The luminaire operating efficiency is given as a LOR value (Light Output Ratio) in percent. The crossed-out wheelie bin indicates that this electrical appliance must not be disposed of via household waste. In order to protect human health and the environment against potentially hazardous substances, at the end of its lifecycle this product can be taken to a collection point close to you and disposed of free of charge there. This separate disposal enables electrical appliances to be reused or recycled. At www.serien.com/downloads you will find helpful information and the latest technical data: Data sheets, catalogues, price lists, lighting data (EULUMDAT), 3D CAD data, EU Energy labels, declarations of conformity, returns form,



FAQs, assembly instructions, drilling templates and other service instructions.



This data sheet supersedes all previously published data sheet. The drawings shown in this document are for informational purposes only. Although great care has been taken when creating them, their proportions may not correctly reflect the proportions of the real product.

All values are rated values. Power and luminous flux are subject to an initial tolerance of +/- 10%. Tolerance of color temperature: +/-150 K. When not otherwise indicated the values apply for an ambient temperature of 25 °C. The specified nominal and measured values refer to the illuminants used at the time the data sheet was prepared. Omissions excepted.

serien Raumleuchten GmbH, HRB 22042 Amtsgericht Offenbach. Managing Directors: Jean-Marc da Costa, Manfred Wolf. All rights reserved. No reproductions without prior written consent. All trademarks are registered. All products are protected by law. Infringements will be prosecuted to the fullest extent. Subject to alteration without notice.

